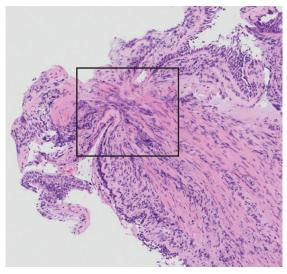


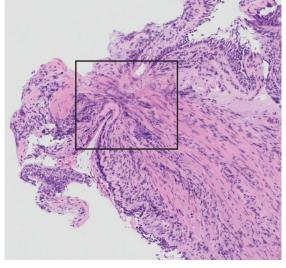


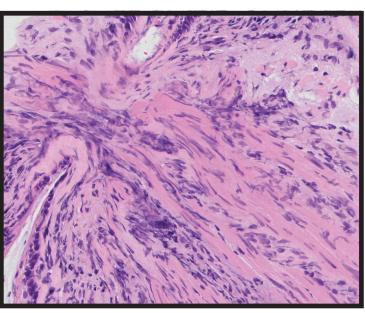
MoticEasyScan NEW Infinity

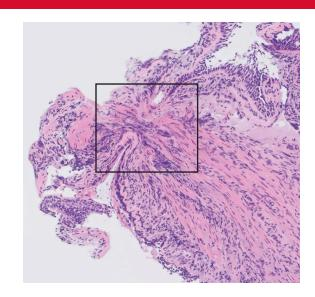
MoticEasyScanner

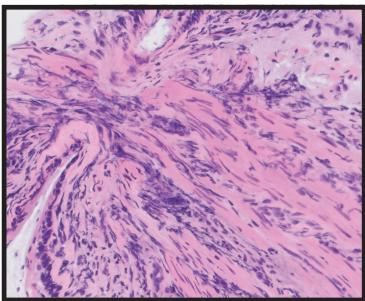
Other FDA Scanner











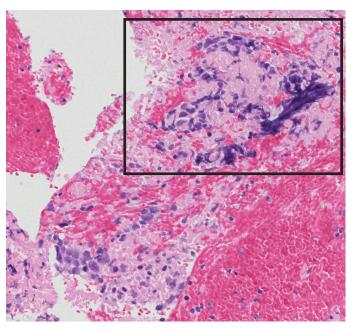
MoticEasyScan NEW Infinity

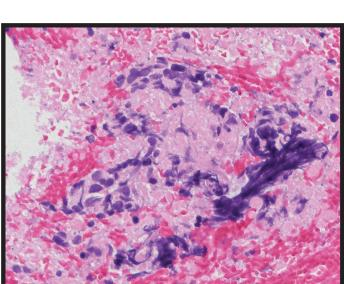
New 12 MP camera combined with Motic 40x optics delivers imagery up to 0.13 um/pixel

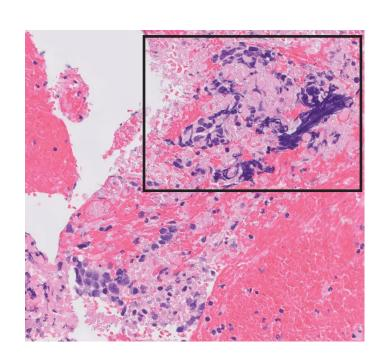


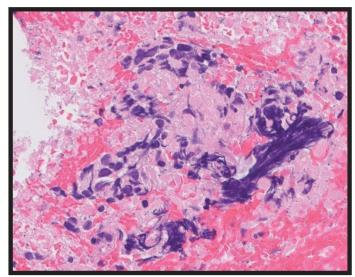
MoticEasyScanner

Other FDA Scanner









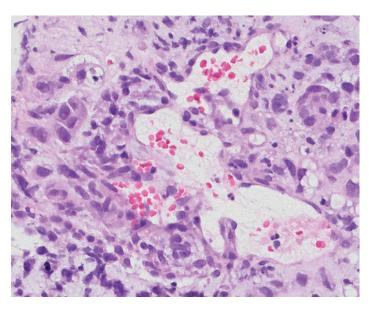
MoticEasyScan NEW Infinity

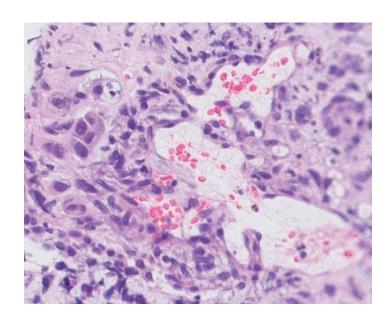
More heavily saturated colors make it easier to see red stained cells in the sea of pink

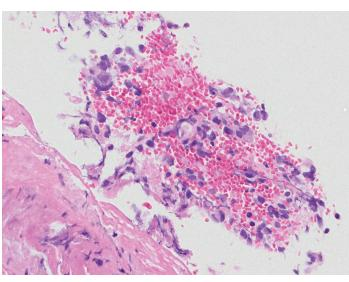


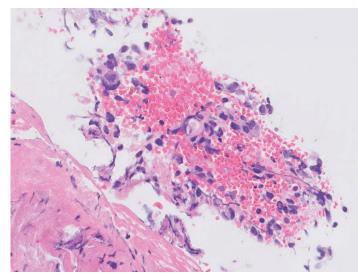
MoticEasyScanner

Other FDA Scanner









MoticEasyScan NEW Infinity

Motic imagery is sharper and appears to have greater dept of field





MoticEasyScan NEW Infinity

- > Reduces hands-on time
- Maximizes organizational efficiency
- ➤ High quality images
- ➤ 1,000+ slides per work week

Want to send your slides to us and see the slide image quality yourself?

contact Motic expert